Hadi mansion (7th floor) 2, Dilkusha Commercial Area, Dhaka-1000 info@basl-bd.com, Tel- 9515826-2, www.basl-bd.com



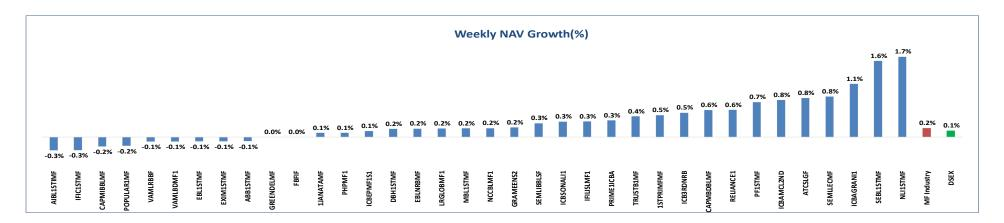
## Listed Close-End Mutual Funds Review in DSE as on August 09, 2018

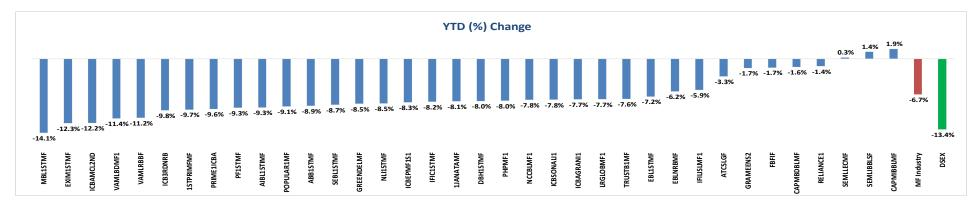
SI. No	. Funds	AMCs	Units (mn)	Price (BDT)	Market Capitalization (BDT mn)	NAV at Market (BDT)	YTD (%) Change	Total NAV (BDT mn)	Weekily NAV Growth (%)	Price/NAV	Premium/ Discount (%)	Latest Dividend (%)	Latest Dividend Yield (%)	Year End	Redeemption Date
1	RELIANCE1	AIMS	61	10.3	623	14.18	-1.4%	858	0.6%	73%	-27%	10%	9.09%	June	Jul-21
2	GRAMEENS2	AIMS	182	16.8	3064	19.76	-1.7%	3604	0.2%	85%	-15%	11%,4%R	7.24%	June	Sept-18
3	ATCSLGF	ATCAP	62	10.8	667	13.64	-3.3%	843	0.8%	79%	-21%	15.5%	13.96%	June	Apr-25
4	CAPMBDBLMF	CAPM	50	7.9	396	10.75	-1.6%	539	0.6%	73%	-27%	2%	2.17%	June	Jan-27
5	CAPMIBBLMF	CAPM	67	8.1	542	10.25	1.9%	685	-0.2%	79%	-21%	102%	110.87%	June	Jan-28
6	PF1STMF	ICBAMCL	60	6.4	384	8.3	-9.3%	498	0.7%	77%	-23%	5%	5.75%	June	May-20
7	PRIME1ICBA	ICBAMCL	100	6.9	690	8.61	-9.6%	861	0.3%	80%	-20%	7%	8.43%	June	Jan-20
8	ICBSONALI1	ICBAMCL	100	8.3	830	9.38	-7.8%	938	0.3%	88%	-12%	7.5%	7.73%	June	Jun-23
9	ICBAGRANI1	ICBAMCL	98	7.6	746	10.05	-7.7%	986	1.1%	76%	-24%	-	-	June	Oct-27
10	ICB3RDNRB	ICBAMCL	100	6	600	7.93	-9.8%	793	0.5%	76%	-24%	5%	6.25%	June	May-20
11	IFILISLMF1	ICBAMCL	100	7.5	750	9.25	-5.9%	925	0.3%	81%	-19%	9%	10.23%	June	Nov-20
12	ICBEPMF1S1	ICBAMCL	75	6.7	503	8.1	-8.3%	608	0.1%	83%	-17%	6.5%	7.23%	June	Jan-19
13	ICBAMCL2ND	ICBAMCL	50	7	350	9.12	-12.2%	456	0.8%	77%	-23%	6%	6.25%	June	Oct-19
14	1STPRIMFMF	ICBAMCL	20	11.2	224	11.04	-9.7%	221	0.5%	101%	1%	8.5%	5.63%	Dec	Mar-19
15	LRGLOBMF1	LR GLOBAL	311	7.9	2458	11.08	-7.7%	3447	0.2%	71%	-29%	7.8%	6.94%	Sept	Sep-21
16	AIBL1STIMF	LR GLOBAL	100	7.5	750	10.78	-9.3%	1078	-0.3%	70%	-30%	8%	9.40%	March	Jan-21
17	MBL1STMF	LR GLOBAL	100	7.7	770	10.99	-14.1%	1099	0.2%	70%	-30%	8%	8.90%	March	Feb-21
18	DBH1STMF	LR GLOBAL	120	8.4	1008	11.67	-8.0%	1400	0.2%	72%	-28%	5%	5.56%	June	Feb-20
19	NCCBLMF1	LR GLOBAL	109	7.4	803	10.9	-7.8%	1183	0.2%	68%	-32%	10%	11.24%	Dec	May-22
20	GREENDELMF	LR GLOBAL	150	8	1200	11.67	-8.5%	1751	0.0%	69%	-31%	5%	5.56%	June	Sep-20
21	ABB1STMF	RACE	224	5.9	1322	11.73	-8.9%	2629	-0.1%	50%	-50%	10%R,3%	4.29%	June	Jan-22
22	FBFIF	RACE	733	5.4	3961	11.92	-1.7%	8743	0.0%	45%	-55%	10%R,2%	2.94%	June	Feb-22
23	TRUSTB1MF	RACE	284	6.1	1735	11.64	-7.6%	3311	0.4%	52%	-48%	10%R,2%	2.74%	June	Jan-20
24	POPULAR1MF	RACE	285	5.4	1540	11.02	-9.1%	3142	-0.2%	49%	-51%	10%R,3.5%	4.93%	June	Oct-20
25	IFIC1STMF	RACE	174	5.5	960	11.04	-8.2%	1926	-0.3%	50%	-50%	10%R,2%	2.86%	June	Mar-20
26	1JANATAMF	RACE	275	6.4	1763	11.13	-8.1%	3066	0.1%	58%	-42%	10%R,2%	2.74%	June	Sep-20
27	EBLNRBMF	RACE	211	5.8	1227	11.35	-6.2%	2400	0.2%	51%	-49%	10%R,2%	2.82%	June	May-21
28	PHPMF1	RACE	268	6	1607	11.11	-8.0%	2975	0.1%	54%	-46%	10%R,2.5%	3.16%	June	Nov-20
29	EXIM1STMF	RACE	133	6.5	864	11.3	-12.3%	1502	-0.1%	58%	-42%	10%R,2%	2.41%	June	Jun-23
30	EBL1STMF	RACE	135	7.5	1015	11.28	-7.2%	1527	-0.1%	66%	-34%	10%R,2%	2.67%	June	Aug-19
31	SEMLIBBLSF	SEML	100	9.2	918	10.44	1.4%	1042	0.3%	88%	-12%	2.5%	2.75%	June	Feb-27
32	SEMLLECMF	SEML	50	8.7	435	10.75	0.3%	538	0.8%	81%	-19%	10%	10.00%	June	Jan-26
33	VAMLRBBF	VAML	159	8.5	1349	10.83	-11.2%	1719	-0.1%	78%	-22%	-	-	Sept	Jan-26
34	VAMLBDMF1	VAML	104	8.9	928	10.84	-11.4%	1131	-0.1%	82%	-18%	7.5%	7.98%	Sept	Jan-26
35	SEBL1STMF	VIPB	100	13.8	1377	14.76	-8.7%	1473	1.6%	93%	-7%	13.5%	10.33%	June	May-21
36	NLI1STMF	VIPB	50	14.7	740	15.82	-8.5%	796	1.7%	93%	-7%	15%	10.14%	June	Feb-22
	MF Industry				39098			60692		64%	-36%				

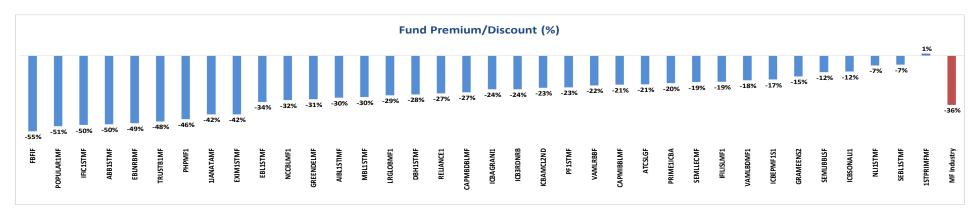
Note: NAV at Market price is taken on the last day NAV value which is declared on the first trading day (Sunday) of the next week. YTD= Year to the date (January 01, 2018 to up to date).

Hadi mansion (7th floor) 2, Dilkusha Commercial Area, Dhaka-1000 info@basl-bd.com, Tel- 9515826-2, www.basl-bd.com





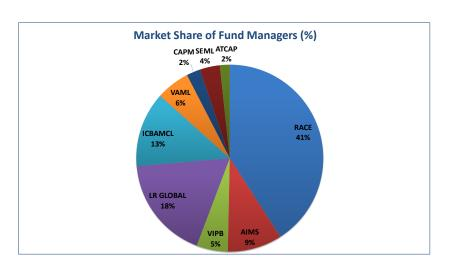


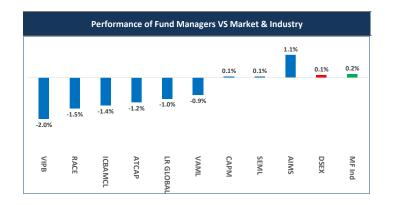


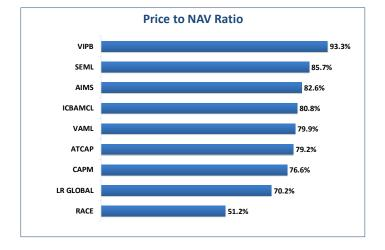
Hadi mansion (7th floor) 2, Dilkusha Commercial Area, Dhaka-1000 info@basl-bd.com, Tel- 9515826-2, www.basl-bd.com



SI. No.	Fund Managers	Market Cap (BDT mn)	Total NAV (BDT mn)	Price/NAV	Premium/Discount (%)
1	RACE	15,993	31,222	51%	-49%
2	AIMS	3,687	4,462	83%	-17%
3	VIPB	2,117	2,269	93%	-7%
4	LR GLOBAL	6,988	9,957	70%	-30%
5	ICBAMCL	5,076	6,286	81%	-19%
6	VAML	2,278	2,850	80%	-20%
7	CAPM	938	1,224	77%	-23%
8	SEML	1,353	1,579	86%	-14%
9	ATCAP	667	843	79%	-21%
1	Total .	39,098	60,692	64%	-36%







Disclaimer: This document has been prepared by Bank Asia Securities Itd (BASL) based on publicly available data for information purpose only and does not solicit any action based on the material contained herein and should not be construed as an offer or solicitation to buy or sell or subscribe to any security. Neither BASL nor any of its directors, shareholders, member of the management or employee represents or warrants expressly or impliedly that the information or data of the sources used in the documents are genuine, accurate, complete, authentic and correct. However all reasonable care has been taken to ensure the accuracy of the contents of this document. BASL or Research & Development Department will not take any responsibility for any decisions made based on the information herein. As this document has been made for the Traders of BASL and strongly prohabitate for circulation to any other persons from outside of BASL.

Hadi mansion (7th floor) 2, Dilkusha Commercial Area, Dhaka-1000 info@basl-bd.com, Tel- 9515826-2, www.basl-bd.com



### **Disclaimer**

This document has been prepared by Bank Asia Securities Itd (BASL) based on publicly available data for information purpose only and does not solicit any action based on the material contained herein and should not be construed as an offer or solicitation to buy or sell or subscribe to any security. Neither BASL nor any of its directors, shareholders, member of the management or employee represents or warrants expressly or impliedly that the information or data of the sources used in the documents are genuine, accurate, complete, authentic and correct. However, all reasonable care has been taken to ensure the accuracy of the contents of this document. BASL or Research & Development Department will not take any responsibility for any decisions made based on the information herein. As this document has been made for the Traders of BASL and strongly prohibited for circulation to any clients, investors or any other persons from outside of BASL.

## About Bank Asia Securities (BASL)

Bank Asia Securities Limited (BASL) is one of the leading full-service brokerage companies in Bangladesh. The company was formed in 2009 and running its operation as a majority owned subsidiary of Bank Asia Limited. BASL offers full-fledged standard brokerage services for retail, institutional and foreign clients with a dedicated team of skilled professionals. The company is currently providing the brokerage services under the membership of Dhaka Stock Exchange Limited (DSE).

### **BASL Research Team**

77 O. 16 L.H. O. 17	
Mr. Shariful Alam Chowdhury	
Head of Research & Investments	tushar@basl-bd.com, tusharbd@bloomberg.net
Mr. Shohidul Islam	
Research Analyst	shohidul@basl-bd.com, shohidulbd@bloomberg.net
Mr. Monir Hossain	
Research Associate	monir@basl-bd.com

## **BASL Branches**

### **Head Office**

Hadi Mansion (7th Floor) 2, Dilkusha Commercial Area

Dhaka-1000, Bangladesh Phone: +88-02-9515826-28

Fax: +88-02-9567884

#### Modhumita Extension Office

158-160 Modhumita Building (5th Floor) Motiiheel C/A. Dhaka-1000

> Phone: +88-01819118893

#### Dhanmondi Branch

Meher Plaza (1st Floor), House # 13/A, Road # 05 Dhanmondi, Dhaka -1207

Phone: +8802-8624874-5

#### Mirpur Branch

Nishi Plaza, plot # 01, Avenue-04, Section-06, Block-C Mirpur, Dhaka - 1216

Phone: +88-02-9013841

Dhaka-1230

Uttara Model Town. Phone: +88-02-8958371

House # 79/A, (4th

Floor),

Road # 07, Sector # 04

### **Uttara Branch**

Nur Empori, Plot #77 (1st Floor), Road No # 11, Banani,

Banani Branch

Dhaka-1213 Phone: +8801716180767

#### Khulna Branch

28, Sir Igbal Road (1st Floor) Khulna

Phone: +88-041-731208-

For Institutional and Foreign Trade & Sales, please contact Mr. Sumon Das, Chief Executive Officer. Please call at +8801993111666, +880 02 9515826, Ext:101 at Business hour.

For further query, write to us at research@basl-bd.com.